MAXI FUSE IN-LINE HOLDER

<u>Part Number</u>	Description	Pack Size
01001K	Fuse holder kit includes;	1
	00390, 00391, 00430 & 2 x 07650BK.	
00390	Body with secondary lock	10, 100, 1000
00391	Clear cover	10, 100, 1000
07650	Terminal 1.5 to 2.5mm ² 20A (BK/RL)	20, 3000
07660	Terminal 4 to 6mm ² 36A (BK/RL)	20, 3000
07670	Terminal 8 to 10mm ² 50A (BK/RL)	20, 1950
07671	Terminal 16mm ² 75A (BK/RL)	20, 1950
00392	Fixing plate snap mount	10, 100, 1000
00430	Fixing plate single screw, M5	10, 100, 1000
00440	Fixing plate dual screw, M5	10, 100, 1000

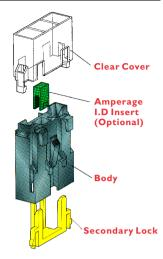
Body: Black PA 66

Accessories: Optional amperage identification inserts - colour coded with rating embossed. Contact sales for further information.

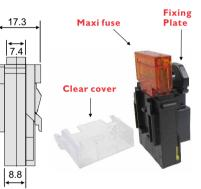
Features: Gangable, lateral fixing & snap lock fixing plate accessories. Terminals: BK = Bulk Pack, RL = Reel Pack

Notes: Other modular brackets also available for larger junction box products. Contact sales for further information. Fuse is not included with this holder.

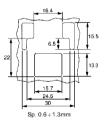
Approvals: RoHS



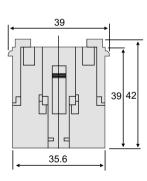
MTA

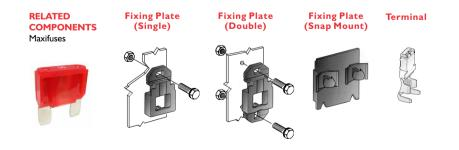


Lateral Fixing Plate



Dimensions in MM





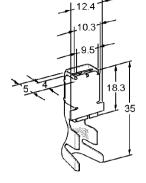
Datasheet: 7005



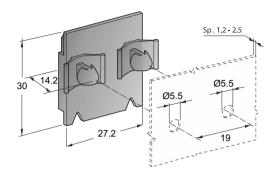
Email: info@prolecproducts.com Web: www.prolecproducts.com Page: 1

MAXIFUSE IN-LINE HOLDERS (Dimensions)

Maxifuse Terminals

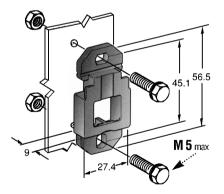


00392



00430

M 5 max 44 27.4 00440



Dimensions in MM



Email: info@prolecproducts.com Web: www.prolecproducts.com